

BIRZEIT UNIVERSITY

Faculty of Science Physics Department

Physics 212

Planck's Constant

Student's Name: Rashad Hamidi

Student's No.: 1172790

Partner's No. : 1172789

Partner's Name: Muath Hamidi

Instructor: Dr. Wael Karain

Section No.: 2

Date: 16 Feb 2019

- Abstract:

The aim of this experiment is to verify the inverse square law of radiation using a photoelectric cell and to determine Planck's constant and work function of a material by photoelectric effect. The first part of this experiment, the light source was placed at different distances. Then, the graph Current vs $1/(\text{Distance})^2$ was plotted. The result of this part was acceptable. The second part of this experiment, the stopping voltage was read for a different wavelength from different filters. Then by plotting Stopping Voltage vs Frequency of incident light, Planck's constant and work function of the material were found using Einstein's photoelectric effect equation. Planck's constant in this experiment was $h \pm \Delta h = (6.2 \pm 0.3) \times 10^{-34} J \cdot s$ and this result was acceptable. The work function of the material which used was $\Phi \pm \Delta \Phi = (1.46 \pm 0.10) eV$.

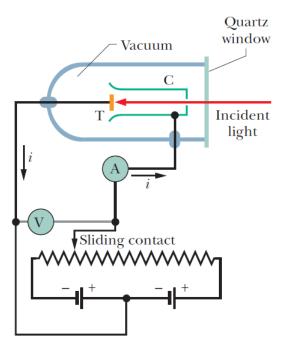
– Theory:

The quantum of a light wave of frequency f has the energy

$$E = hf$$

h: Planck's Constant = $6.63 \times 10^{-34} J \cdot s = 4.14 \times 10^{15} eV \cdot s$ f: frequency of photon

If you direct a beam of light of short enough wavelength onto a clean metal surface, the light will cause electrons to leave that surface (the light will eject the electrons from the surface). This photoelectric effect is used in many devices, including TV cameras, camcorders, and night vision viewers. Einstein supported his photon concept by using it to explain this effect, which simply cannot be understood without quantum physics.



Einstein summed up the results of such photoelectric experiments in the equation:

$$hf = K_{max} + \Phi$$

 K_{max} : Kinetic Energy of the electron Φ : Work Function

The maximum kinetic energy of the electron is:

$$K_{max} = eV_s$$

e: electron charge V_s: Stopping Voltage

Substitute it in the Einstein's photoelectric effect equation,

$$hf = eV_s + \Phi$$

We get the equation of the curve Stopping Voltage vs Frequency of incident light,

$$V_s = \frac{h}{e}f - \frac{\Phi}{e}$$

$$slope = \frac{h}{e} \Longrightarrow \begin{cases} h = e \cdot slope \\ \Delta h = e \cdot \Delta(slope) \end{cases}$$

$$y_{int} = -\frac{\Phi}{e} \Longrightarrow \begin{cases} \left\{ \begin{aligned} \Phi &= -e \cdot y_{int} \\ \Delta \Phi &= e \cdot \Delta y_{int} \end{aligned} \right\} \text{ in Joule unit } (J) \\ \left\{ \begin{aligned} \Phi &= -y_{int} \\ \Delta \Phi &= \Delta y_{int} \end{aligned} \right\} \text{ in electron volt unit } (eV) \end{cases}$$

The frequency of the light incident is:

$$f = \frac{c}{\lambda}$$

- Procedure:

Prepare the apparatus: Photo Sensitive Devise, Light Source, Color Filters {red (635nm), yellow I (585nm), yellow II (540nm), green (520nm), blue (475nm)}, Accelerating Voltage, Current Detectiong Uint, Power Requierment, Optical Bench.

PART I:

- 1. Set the spurce of light at a distance 35cm.
- 2. Open the source of light and display the current.
- 3. Record the reading of current at that moment.
- 4. Repeat the previous steps by changing the position of the light source.
- 5. Current vs $1/(\text{Distance})^2$ (I vs $1/d^2$).

PART II:

- 1. Open the source of light and insert the red color filter.
- 2. Switch voltage at "-" and display the current, wait it until reaching zero.
- 3. Record the reading of voltage at that moment.
- 4. Repeat the previous steps by replacing the red color filter by the other filters.
- 5. Plot Stopping Voltage vs Frequency of incident light

- Data:

<u>PART I</u>:

| Distance d(cm) | Current I(µA) |
|----------------|---------------|
| 35.0 | 0.008 |
| 33.0 | 0.010 |
| 31.0 | 0.013 |
| 29.0 | 0.018 |
| 27.0 | 0.029 |
| 25.0 | 0.049 |
| 23.0 | 0.074 |
| 21.0 | 0.106 |
| 19.0 | 0.164 |
| 17.0 | 0.266 |
| 15.0 | 0.394 |

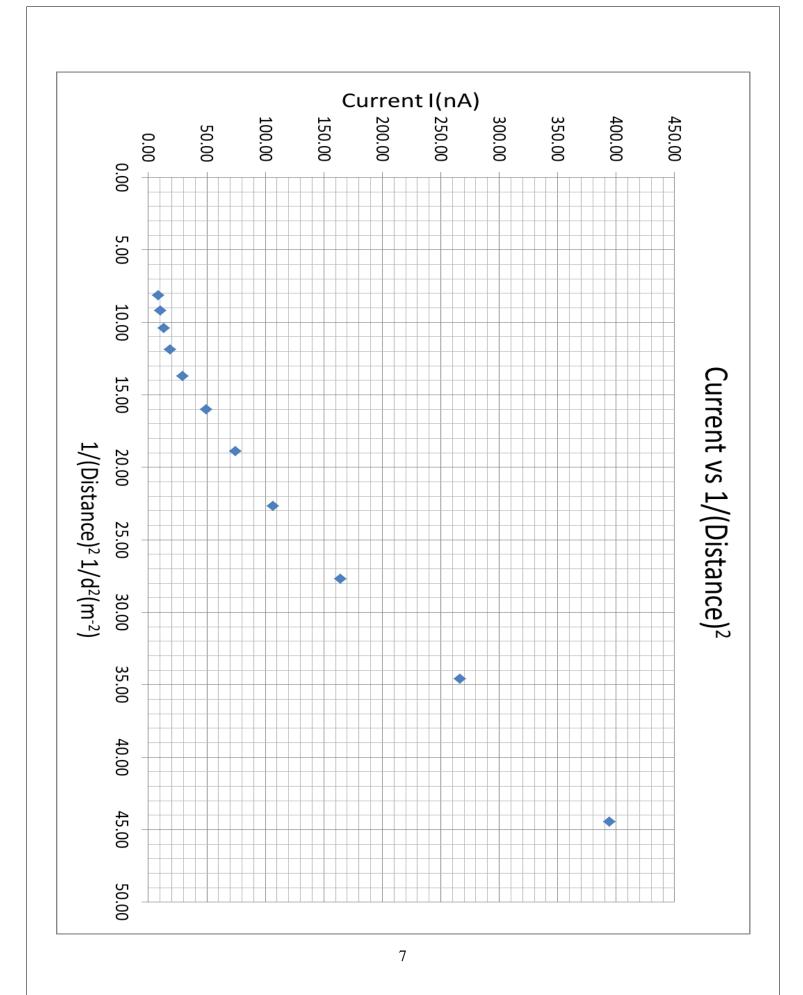
PART II:

| Color | Wavelength(nm) | V _s (Volt) | | |
|-----------|----------------|-----------------------|--|--|
| red | 635 | 0.34 | | |
| yellow I | 585 | 0.54 | | |
| yellow II | 540 | 0.67 | | |
| green | 520 | 0.78 | | |
| blue | 475 | 0.96 | | |

- Calculations:

PART I:

| d(cm) | d(m) | d^2 | 1/d^2 | I(µA) | I(nA) |
|-------|-------|--------|-------|-------|-------|
| 35.0 | 0.350 | 0.123 | 8.16 | 0.008 | 8.00 |
| 33.0 | 0.330 | 0.109 | 9.18 | 0.010 | 10.0 |
| 31.0 | 0.310 | 0.0961 | 10.4 | 0.013 | 13.0 |
| 29.0 | 0.290 | 0.0841 | 11.9 | 0.018 | 18.0 |
| 27.0 | 0.270 | 0.0729 | 13.7 | 0.029 | 29.0 |
| 25.0 | 0.250 | 0.0625 | 16.0 | 0.049 | 49.0 |
| 23.0 | 0.230 | 0.0529 | 18.9 | 0.074 | 74.0 |
| 21.0 | 0.210 | 0.0441 | 22.7 | 0.106 | 106 |
| 19.0 | 0.190 | 0.0361 | 27.7 | 0.164 | 164 |
| 17.0 | 0.170 | 0.0289 | 34.6 | 0.266 | 266 |
| 15.0 | 0.150 | 0.0225 | 44.4 | 0.394 | 394 |



PART II:

| Color | Wavelength(nm) | f(10 ¹⁴ Hz) | V _s (Volt) |
|-----------|----------------|------------------------|-----------------------|
| red | 635 | 4.72 | 0.34 |
| yellow I | 585 | 5.13 | 0.54 |
| yellow II | 540 | 5.56 | 0.67 |
| green | 520 | 5.77 | 0.78 |
| blue | 475 | 6.32 | 0.96 |

| | Slope | Yint |
|-------|-------------|-------------|
| Value | 3.85179E-15 | -1.45995875 |
| Error | 1.88441E-16 | 0.104123287 |

$$h = e \cdot slope = 1.60 \times 10^{-19} \times 3.85 \times 10^{-15} = 6.17 \times 10^{-34} J \cdot s$$

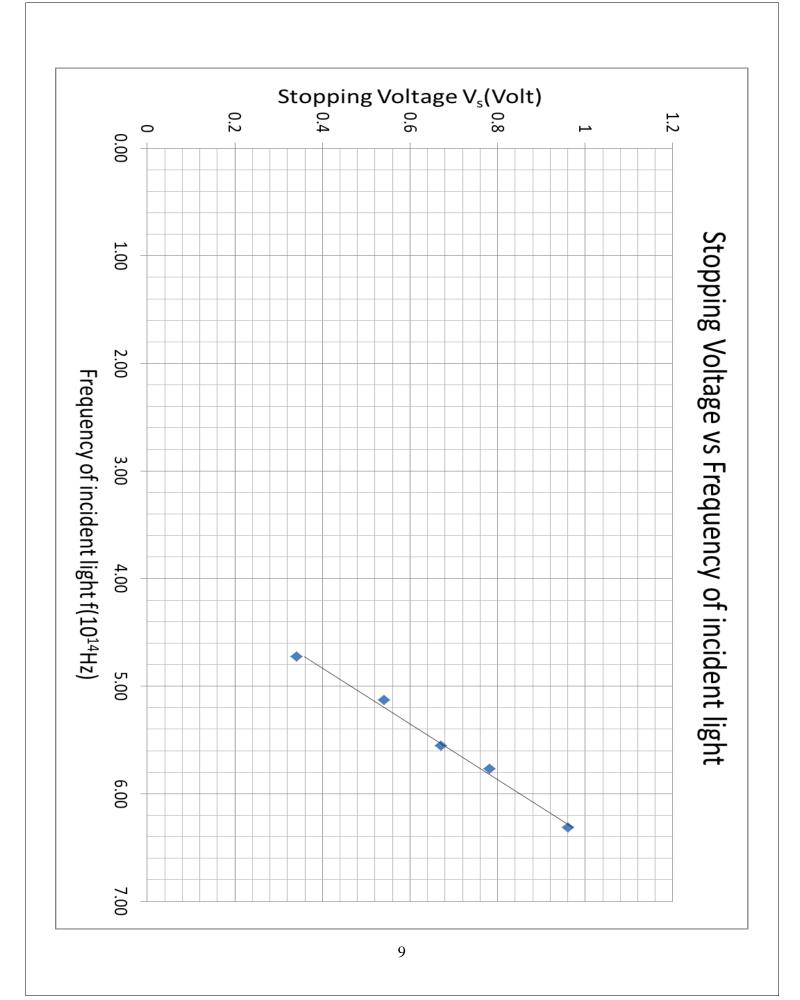
 $\Delta h = e \cdot \Delta(slope) = 1.60 \times 10^{-19} \times 1.88 \times 10^{-16} = 0.3 \times 10^{-34} J \cdot s$

$$h \pm \Delta h = (6.2 \pm 0.3) \times 10^{-34} J \cdot s$$

 $\Phi = -y_{int} = -1 \times -1.46 = 1.46 eV$

 $\Delta \Phi = \Delta y_{int} = 0.10 eV$

 $\Phi\pm\Delta\Phi=(1.46\pm0.10)eV$



- Results:

 $h \pm \Delta h = (6.2 \pm 0.3) \times 10^{-34} J \cdot s$ $\Phi \pm \Delta \Phi = (1.46 \pm 0.10) eV$

- Discussion:

The curve of Current vs $1/(Distance)^2$ has a semi-straight trendline. The current is inversely proportional with the square of the distance.

$$Current \propto \frac{1}{d^2}$$

The intensity of the light source on a certain point is inversely proportional with the square of the distance.

Intensity
$$\propto \frac{1}{d^2}$$

By increasing the number of photons, the amount of electrons which releases form their atoms would increase. So, the current is directly proportional with the intensity of light.

Current \propto *Intensity*

The result of this part was acceptable.

The real value of Planck's constant is $6.6 \times 10^{-34} J \cdot s$. The experimental value of Planck's constant was $(6.2 \pm 0.3) \times 10^{-34} J \cdot s$. Both results are close to each other. So, this result is accepted.

The work function of the material which used was $(1.46 \pm 0.10)eV$. To convert it in Joules unit:

$$\begin{split} \Phi_J &= e \cdot \Phi_{eV} = 1.60 \times 10^{-19} \times 1.46 = 2.34 \times 10^{-19} J \\ \Delta \Phi_J &= e \cdot \Delta \Phi_{eV} = 1.60 \times 10^{-19} \times 0.10 = 0.2 \times 10^{-19} J \end{split}$$

 $\Phi_J\pm\Delta\Phi_J=(2.3\pm0.2)\times10^{-19}J$

Photoelectric equation of Einstein is:

$$hf = K_{max} + \Phi$$

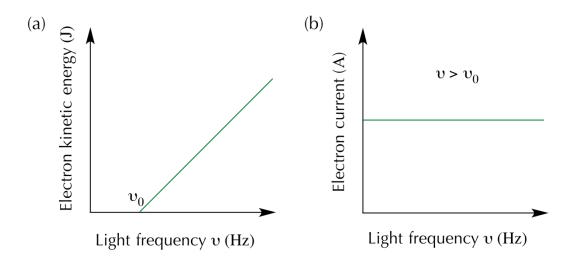
Threshold (Cutoff) frequency is defined as the minimum frequency of incident light which can cause photo electric emission. That's mean, the maximum kinetic energy of the electron equal zero ($K_{max} = 0$).

$$hf_0 = \Phi \Longrightarrow \begin{cases} f_0 = \frac{\Phi}{h} \\ \Delta f_0 = \frac{\Delta \Phi}{h} \end{cases}$$

$$f_0 = \frac{\Phi}{h} = \frac{2.3 \times 10^{-19}}{6.6 \times 10^{-34}} = 3.8 \times 10^{14} Hz$$
$$\Delta f_0 = \frac{\Delta \Phi}{h} = \frac{0.2 \times 10^{-19}}{6.6 \times 10^{-34}} = 0.3 \times 10^{14} Hz$$

$$f_0 \pm \Delta f_0 = (3.8 \pm 0.3) \times 10^{14} Hz$$

The photoelectric effect does not occur if the frequency is below a certain cut off frequency or, equivalently, if the wavelength is greater than the corresponding cut off wavelength. This is so no matter how intense the incident light is.



Increasing the light intensity increases the number of photons in the light, but the photon energy, given by equation (E = hf), is unchanged because the frequency is unchanged. Thus, the energy transferred to the kinetic energy of an electron is also unchanged.

There were some sources of systematic error. Firstly, the dust on filters and lenses. Secondly, the errors of approximations in distances and values in calculations. Another reason, the systematic errors in the Photo Sensitive Devise. Moreover, the perturbations of a lot of sources form the environment of the experiment.

- References:

- Fundamentals of Physics Extended, 10th Edition, David Halliday, Robert Resnick, Jearl Walker.
- 2. CRC Handbook of Chemistry and Physics 97th Edition, William M. Haynes.
- 3. THE CONSTANTS OF NATURE: From Alpha to Omega--the Numbers that Encode the Deepest Secrets of the Universe, John D. Barrow.
- 4. User's Manual, PLANK'S CONSTANT MEASURING SET-UP, Model : PC101.
- 5. http://hyperphysics.phy-astr.gsu.edu
- 6. <u>https://www.citycollegiate.com</u>
- 7. https://www.khanacademy.org

- Appendix:

| Element | Plane | Φ/eV | Method | Element | Plane | Φ/eV | Method | Element | Plane | Φ/eV | Method |
|---------|--------|-----------|--------|---------|--------|-----------|--------|---------|--------|-----------|--------|
| Ag | 100 | 4.64 | PE | | 210 | 5.00 | PE | Ru | polycr | 4.71 | PE |
| - | 110 | 4.52 | PE | K | polycr | 2.29 | PE | Sb | amorp | 4.55 | |
| | 111 | 4.74 | PE | La | polycr | 3.5 | PE | | 100 | 4.7 | |
| Al | 100 | 4.20 | PE | Li | polycr | 2.93 | FE | Sc | polycr | 3.5 | PE |
| | 110 | 4.06 | PE | Lu | polycr | (3.3) | CPD | Se | polycr | 5.9 | PE |
| | 111 | 4.26 | PE | Mg | polycr | 3.66 | PE | Si | n | 4.85 | CPD |
| As | polycr | (3.75) | PE | Mn | polycr | 4.1 | PE | | p 100 | (4.91) | CPD |
| Au | 100 | 5.47 | PE | Мо | 100 | 4.53 | PE | | p 111 | 4.60 | PE |
| | 110 | 5.37 | PE | | 110 | 4.95 | PE | Sm | polycr | 2.7 | PE |
| | 111 | 5.31 | PE | | 111 | 4.55 | PE | Sn | polycr | 4.42 | CPD |
| В | polycr | (4.45) | TH | | 112 | 4.36 | PE | Sr | polycr | (2.59) | TH |
| Ba | polycr | 2.52 | TH | | 114 | 4.50 | PE | Та | polycr | 4.25 | TH |
| Be | polycr | 4.98 | PE | | 332 | 4.55 | PE | | 100 | 4.15 | TH |
| Bi | polycr | 4.34 | PE | Na | polycr | 2.36 | PE | | 110 | 4.80 | TH |
| С | polycr | (5.0) | CPD | Nb | 001 | 4.02 | TH | | 111 | 4.00 | TH |
| Ca | polycr | 2.87 | PE | | 110 | 4.87 | TH | Tb | polycr | 3.0 | PE |
| Cd | polycr | 4.08 | CPD | | 111 | 4.36 | TH | Te | polycr | 4.95 | PE |
| Ce | polycr | 2.9 | PE | | 112 | 4.63 | TH | Th | polycr | 3.4 | TH |
| Co | polycr | 5.0 | PE | | 113 | 4.29 | TH | Ti | polycr | 4.33 | PE |
| Cr | polycr | 4.5 | PE | | 116 | 3.95 | TH | Tl | polycr | (3.84) | CPD |
| Cs | polycr | 1.95 | PE | | 310 | 4.18 | TH | U | polycr | 3.63 | PE |
| Cu | 100 | 5.10 | FE | Nd | polycr | 3.2 | PE | | 100 | 3.73 | PE |
| | 110 | 4.48 | PE | Ni | 100 | 5.22 | PE | | 110 | 3.90 | PE |
| | 111 | 4.94 | PE | | 110 | 5.04 | PE | | 113 | 3.67 | PE |
| | 112 | 4.53 | PE | | 111 | 5.35 | PE | V | polycr | 4.3 | PE |
| Eu | polycr | 2.5 | PE | Os | polycr | 5.93 | PE | W | polycr | 4.55 | CPD |
| Fe | 100 | 4.67 | PE | РЬ | polycr | 4.25 | PE | | 100 | 4.63 | FE |
| | 111 | 4.81 | PE | Pd | polycr | 5.22 | PE | | 110 | 5.22 | FE |
| Ga | polycr | 4.32 | PE | | 111 | 5.6 | PE | | 111 | 4.45 | FE |
| Gd | polycr | 2.90 | CPD | Pt | polycr | 5.64 | PE | | 113 | 4.46 | FE |
| Ge | polycr | 5.0 | CPD | | 110 | 5.84 | FE | | 116 | 4.32 | TH |
| Hf | polycr | 3.9 | PE | | 111 | 5.93 | FE | Y | polycr | 3.1 | PE |
| Hg | liquid | 4.475 | PE | | 320 | 5.22 | FE | Zn | polycr | 3.63 | PE |
| In | polycr | 4.09 | PE | | 331 | 5.12 | FE | | polycr | (4.9) | CPD |
| Ir | 100 | 5.67 | PE | Rb | polycr | 2.261 | PE | Zr | polycr | 4.05 | PE |
| | 110 | 5.42 | PE | Re | polycr | 4.72 | TE | | . / | - | |
| | 111 | 5.76 | PE | Rh | polycr | 4.98 | PE | | | | |
| | | | | 1 | | | | | | | |